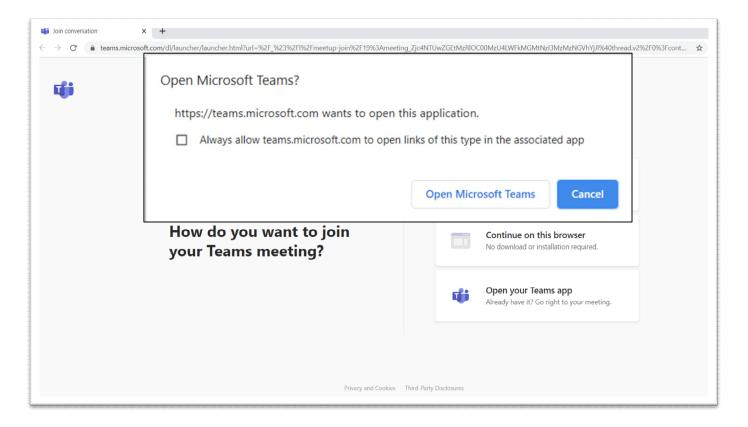
Video/Telephone Conferencing Instructions

OPTION 1 - If you ALREADY have the Microsoft Teams App installed on your computer

STEP 1 - Click on the below link: https://shorturl.at/aCKL6

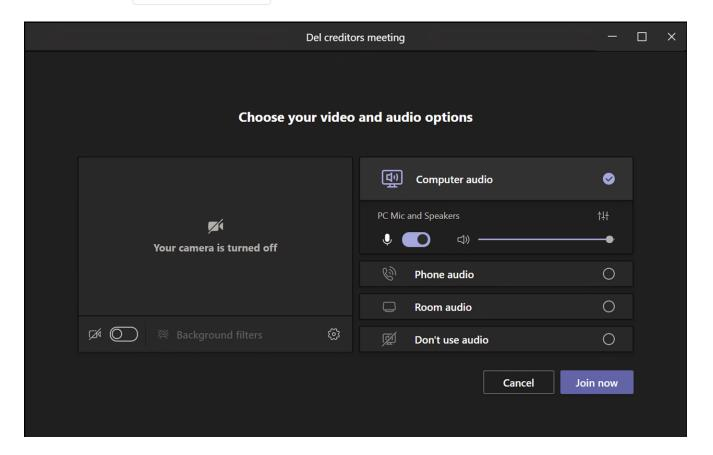
The following window will open in your browser:





Video/Telephone Conferencing Instructions

STEP 2 - Click on the Open Microsoft Teams button and the following Microsoft Teams window will appear:



SETP 3 - Select the desired video and audio settings, then click the Join now button to join the meeting

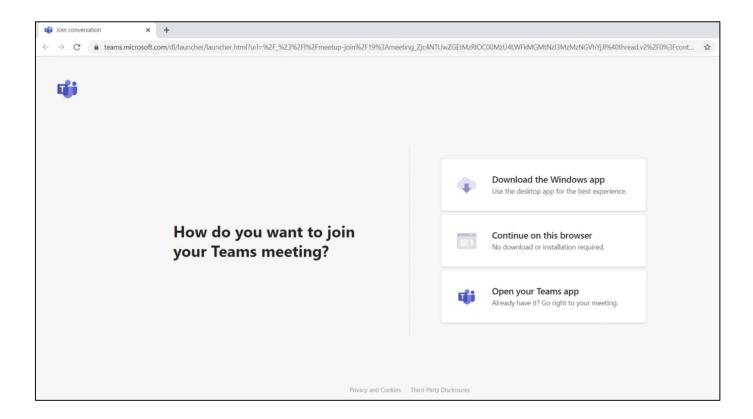


Video/Telephone Conferencing Instructions

OPTION 2 - If you DO NOT have the Microsoft Teams App installed on your computer

STEP 1 - Click on the below link: https://shorturl.at/aCKL6

The following window will open in your browser:

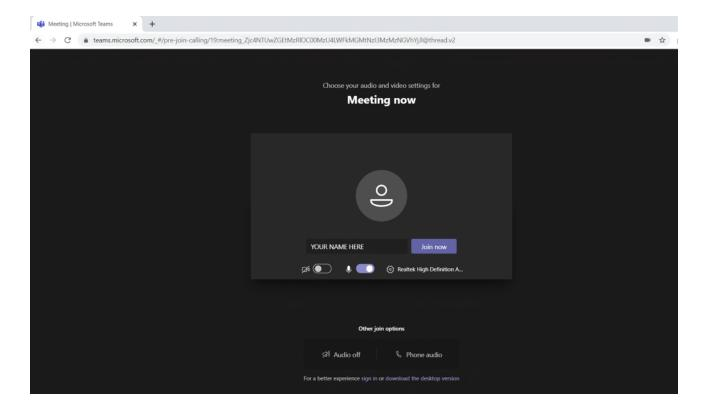




Video/Telephone Conferencing Instructions

STEP 2 - Click on the Continue on this browser
No download or installation required.

The following window will appear in your browser:



STEP 3 - Enter your name (if not already populated) and select desired video and audio settings, then click the to join the meeting





Video/Telephone Conferencing Instructions

OPTION 3 – By Telephone (Audio Only)

Toll-free in Canada: 877-252-9279 / Outside Canada 1 (587) 747-4334

Phone Conference ID: 508 931 600#

